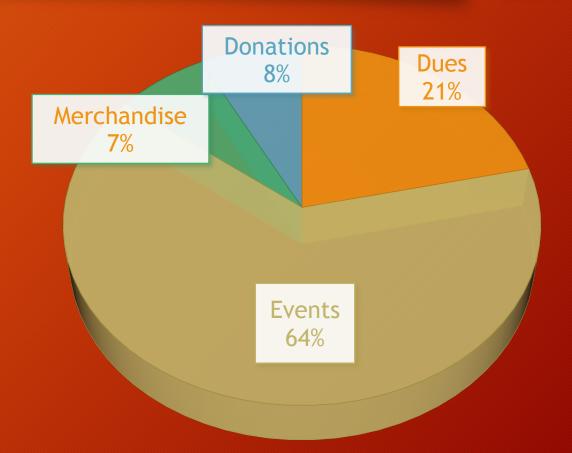
California Blacksmith Association

Finance Report FY2223

INCOME

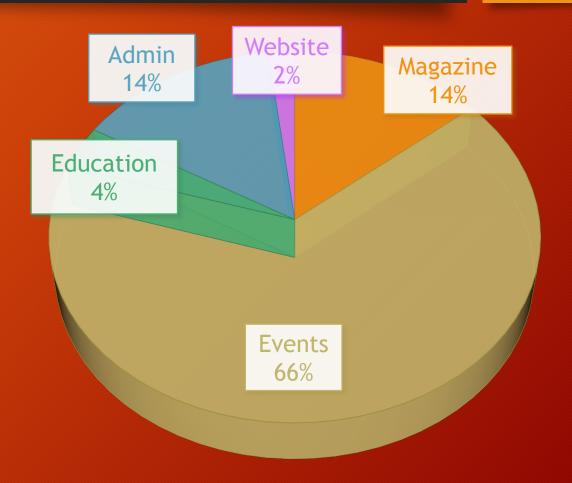
Total: \$231,955.64	
Dues	\$49,700.00
Events	\$148,657.26
Merchandise	\$15,892.62
Donations	\$17,705.76



EXPENSE

Total: \$184,932.81

Magazine	\$26,206.69
Events	\$124,229.55
Education	\$7,070.06
Admin	\$27,426.51
Website	\$3,600.00



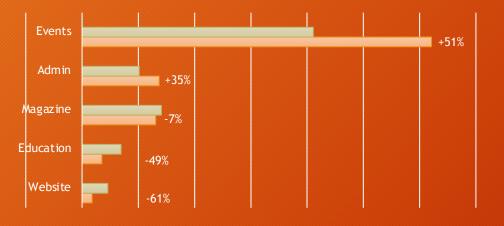
BUDGET CHECK-IN

Net Revenue: \$43,385.60

Budget planned a net gain of \$6,739.58 This is more than 5x budgeted revenue!

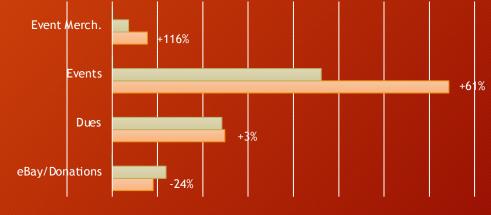
EXPENSE AND INCOME DETAILS

Expenses, Budgeted vs. Actual: FY23



Budgeted Actual

Revenue, Budgeted vs. Actual: FY23



Budgeted Actual

CASH ON HAND: 3/31/2023

Main Checking: \$213,080 Savings: \$ 1,575 Total: \$214,655 Days cash on hand = 423 (Goal: 730 days)